## 3RT2038-3AK64-3MA0

**Data sheet** 



power contactor, AC-3e/AC-3, 80 A, 37 kW / 400 V, 3-pole, 110 V AC, 50 Hz / 120 V, 60 Hz, auxiliary contacts: 2 NO + 2 NC, main circuit: screw terminal, control and auxiliary circuit: spring-loaded terminal, size: S2, captive auxiliary switch

product brand name	SIRIUS
product designation	Power contactor
product type designation	3RT2
General technical data	
size of contactor	S2
product extension	
<ul> <li>function module for communication</li> </ul>	No
auxiliary switch	No
power loss [W] for rated value of the current	
<ul> <li>at AC in hot operating state</li> </ul>	17.1 W
<ul> <li>at AC in hot operating state per pole</li> </ul>	5.7 W
without load current share typical	6.5 W
type of calculation of power loss depending on pole	quadratic
insulation voltage	
<ul> <li>of main circuit with degree of pollution 3 rated value</li> </ul>	690 V
<ul> <li>of auxiliary circuit with degree of pollution 3 rated value</li> </ul>	690 V
surge voltage resistance	
of main circuit rated value	6 kV
of auxiliary circuit rated value	6 kV
maximum permissible voltage for protective separation between coil and main contacts according to EN 60947-1	400 V
shock resistance at rectangular impulse	
• at AC	9.8g / 5 ms, 6.5g / 10 ms
shock resistance with sine pulse	
• at AC	15.3g / 5 ms, 10.1g / 10 ms
mechanical service life (operating cycles)	
<ul> <li>of contactor typical</li> </ul>	10 000 000
<ul> <li>of the contactor with added electronically optimized auxiliary switch block typical</li> </ul>	5 000 000
<ul> <li>of the contactor with added auxiliary switch block typical</li> </ul>	10 000 000
reference code according to IEC 81346-2	Q
Substance Prohibitance (Date)	10/01/2014
Weight	1.08 kg
Ambient conditions	
installation altitude at height above sea level maximum	2 000 m
ambient temperature	
during operation	-25 +60 °C
during storage	-55 +80 °C
relative humidity minimum	10 %
relative humidity at 55 °C according to IEC 60068-2-30 maximum	95 %

ain circuit	
number of poles for main current circuit	3
number of NO contacts for main contacts	3
operating voltage	
• at AC-3 rated value maximum	690 V
at AC-3e rated value maximum	690 V
operational current	
• at AC-1 at 400 V at ambient temperature 40 °C rated value	90 A
• at AC-1	
— up to 690 V at ambient temperature 40 $^{\circ}\text{C}$ rated value	90 A
— up to 690 V at ambient temperature 60 $^{\circ}\text{C}$ rated value	80 A
• at AC-3	
— at 400 V rated value	80 A
— at 500 V rated value	80 A
— at 690 V rated value	58 A
• at AC-3e	
— at 400 V rated value	80 A
— at 500 V rated value	80 A
— at 690 V rated value	58 A
• at AC-4 at 400 V rated value	55 A
• at AC-5a up to 690 V rated value	79.2 A
• at AC-5b up to 400 V rated value	66.4 A
• at AC-6a	
<ul> <li>up to 230 V for current peak value n=20 rated value</li> </ul>	70 A
<ul> <li>up to 400 V for current peak value n=20 rated value</li> </ul>	70 A
<ul> <li>up to 500 V for current peak value n=20 rated value</li> </ul>	70 A
<ul> <li>up to 690 V for current peak value n=20 rated value</li> </ul>	58 A
• at AC-6a	
<ul> <li>up to 230 V for current peak value n=30 rated value</li> </ul>	46.7 A
<ul> <li>up to 400 V for current peak value n=30 rated value</li> </ul>	46.7 A
<ul> <li>up to 500 V for current peak value n=30 rated value</li> </ul>	46.7 A
<ul> <li>up to 690 V for current peak value n=30 rated value</li> </ul>	46.7 A
minimum cross-section in main circuit at maximum AC-1 rated value	35 mm²
operational current for approx. 200000 operating cycles at AC-4	
• at 400 V rated value	30 A
• at 690 V rated value	24 A
operational current	
at 1 current path at DC-1	
— at 24 V rated value	55 A
— at 60 V rated value	23 A
— at 110 V rated value	4.5 A
— at 220 V rated value	1 A
— at 440 V rated value	0.4 A
— at 600 V rated value	0.25 A
<ul><li>with 2 current paths in series at DC-1</li></ul>	
— at 24 V rated value	55 A
— at 60 V rated value	45 A
— at 110 V rated value	45 A
— at 220 V rated value	5 A
— at 440 V rated value	1 A
— at 600 V rated value	0.8 A
<ul> <li>with 3 current paths in series at DC-1</li> </ul>	
— at 24 V rated value	55 A
— at 60 V rated value	55 A
— at 110 V rated value	55 A
— at 220 V rated value	45 A
— at 440 V rated value	2.9 A

	— at 600 V rated value	1.4 A
	<ul><li>at 1 current path at DC-3 at DC-5</li></ul>	
	— at 24 V rated value	35 A
	— at 60 V rated value	6 A
With 2 current paths in series at DC-3 at DC-5	— at 220 V rated value	1 A
- with 2 current paths in series at DC-3 at DC-5  - at 24 V rated value - at 10 V rated value - at 110 V rated value - at 220 V rated value - at 440 V rated value - at 600 V rated val	— at 440 V rated value	0.1 A
	— at 600 V rated value	0.06 A
	<ul> <li>with 2 current paths in series at DC-3 at DC-5</li> </ul>	
	— at 24 V rated value	55 A
at 220 V rated value	— at 60 V rated value	45 A
	— at 110 V rated value	25 A
### 1500 V rated value   0.16 A    ### 1500 V rated value   55 A    ### 1200 V rated value   55 A    ### 1200 V rated value   55 A    ### 1200 V rated value   0.6 A    ### 1200 V rated value   0.35 A    ### 1200 V rated value   0.37 kW    ### 1500 V rated	— at 220 V rated value	5 A
with 3 current paths in series at DC-3 at DC-5	— at 440 V rated value	0.27 A
	— at 600 V rated value	0.16 A
	<ul> <li>with 3 current paths in series at DC-3 at DC-5</li> </ul>	
at 110 V rated value	— at 24 V rated value	55 A
		55 A
at 220 V rated value		55 A
at 440 V rated value		
operating power  • at AC-2 at 400 V rated value  • at AC-3  — at 230 V rated value — at 400 V rated value — at 400 V rated value — at 500 V rated value — at 600 V rated value  • at 400 V rated value • at 600 V rated value • up to 230 V for current peak value n=20 rated value • up to 400 V for current peak value n=20 rated value • up to 500 V for current peak value n=20 rated value • up to 500 V for current peak value n=20 rated value • up to 500 V for current peak value n=20 rated value • up to 500 V for current peak value n=30 rated value • up to 500 V for current pea		
operating power  • at AC-2 at 400 V rated value  • at AC-3  — at 230 V rated value — at 400 V rated value — at 500 V rated value — at 690 V rated value — at 690 V rated value — at 400 V rated value — at 690 V rated value — at 690 V rated value — 37 kW — at 500 V rated value — 37 kW — at 500 V rated value — 37 kW — at 690 V rated value — 37 kW — 45 kW  operating power for approx. 200000 operating cycles at AC-4  • at 400 V rated value • at 690 V rated value • at 690 V rated value — 15.8 kW  • up to 400 V for current peak value n=20 rated value • up to 503 V for current peak value n=20 rated value • up to 500 V for current peak value n=20 rated value • up to 500 V for current peak value n=30 rated value • up to 500 V for current peak value n=30 rated value • up to 500 V for current peak value n=30 rated value • up to 500 V for current peak value n=30 rated value • up to 500 V for current peak value n=30 rated value  short-time withstand current in cold operating state up to  40 °C • limited to 1 s switching at zero current maximum • limited to 5 s switching at zero current maximum • limited to 50 s switching at zero current maximum • limited to 60 s switching at zero current maximum • limited to 60 s switching at zero current maximum • limited to 60 s switching at zero current maximum • limited to 60 s switching at zero current maximum • limited to 60 s switching at zero current maximum • limited to 60 s switching at zero current maximum • limited to 60 s switching at zero current maximum • limited to 60 s switching at zero current maximum • limited to 60 s switching at zero current maximum • limited to 60 s switching at zero current maximum • limited to 60 s switching at zero current maximum • limited to 60 s switching at zero current maximum • limited to 60 s switching at zero current maximum • limited to 60 s switching at zero current maximum • limited		
at AC-2 at 400 V rated value at AC-3		
at AC-3  at 230 V rated value  at 400 V rated value  at 690 V rated value  at 690 V rated value  at AC-3e  at 230 V rated value  at AC-3e  at 230 V rated value  at 400 V rated value  at 690 V rated value  at 690 V rated value  37 kW  at 690 V rated value  57 kW  poperating power for approx. 200000 operating cycles at AC-4  at 400 V rated value  21.8 kW  operating apparent power at AC-6a  up to 230 V for current peak value n=20 rated value  up to 400 V for current peak value n=20 rated value  up to 500 V for current peak value n=20 rated value  poperating apparent power at AC-6a  up to 230 V for current peak value n=20 rated value  up to 400 V for current peak value n=20 rated value  up to 400 V for current peak value n=30 rated value  up to 400 V for current peak value n=30 rated value  up to 500 V for current peak value n=30 rated value  up to 500 V for current peak value n=30 rated value  up to 500 V for current peak value n=30 rated value  up to 500 V for current peak value n=30 rated value  up to 500 V for current peak value n=30 rated value  up to 500 V for current peak value n=30 rated value  up to 500 V for current peak value n=30 rated value  32.3 kVA  40.4 kVA  40.4 kVA  50.8 kVA  short-time withstand current in cold operating state up to to 40 °C  ulmited to 10 s switching at zero current maximum  ilmited to 10 s switching at zero current maximum  ilmited to 50 s switching at zero current maximum  ilmited to 60 s switching at zero current maximum  ilmited to 60 s switching at zero current maximum  ilmited to 60 s switching at zero current maximum  ilmited to 60 s switching at zero current maximum  ilmited to 60 s switching at zero current maximum  ilmited to 60 s switching at zero current maximum  ilmited to 60 s switching at zero current maximum  ilmited to 60 s switching at zero current maximum  ilmited to 60 s switching at zero current maximum  ilmited to 60 s switching at zero current maximum  ilmited to 60 s switching at zero curr		37 kW
- at 230 V rated value - at 400 V rated value - at 690 V rated value - at 690 V rated value - at 230 V rated value - at 230 V rated value - at 400 V rated value - at 400 V rated value - at 400 V rated value - at 590 V rated value - at 690 V rated value - at 590 V for current peak value n=20 rated value - at 690 V rated value - at 690 V rated value - at 590 V for current peak value n=30 rated value - at 690 V rated value - at 690 V rated value - at 690 V rated value - at 590 V for current peak value n=30 rated value - at 690 V rated value - at 69		
- at 400 V rated value - at 500 V rated value - at 690 V rated value - at 230 V rated value - at 400 V rated value - at 400 V rated value - at 500 V rated value - at 690 V rated value - at 600 V rated value - at 690 V rated value		22 k/W
- at 500 V rated value - at 690 V rated value  • at AC-3e  - at 220 V rated value - at 400 V rated value - at 690		
- at 690 V rated value  • at AC-3e  - at 230 V rated value  - at 400 V rated value  - at 500 V rated value  - at 690 V rated value  • at 400 V rated value  • at 690 V rated value  • up to 230 V for current peak value n=20 rated value  • up to 500 V for current peak value n=20 rated value  • up to 500 V for current peak value n=20 rated value  • up to 500 V for current peak value n=30 rated value  • up to 500 V for current peak value n=30 rated value  • up to 690 V for current peak value n=30 rated value  • up to 690 V for current peak value n=30 rated value  • up to 690 V for current peak value n=30 rated value  • up to 690 V for current peak value n=30 rated value  • up to 690 V for current peak value n=30 rated value  • up to 690 V for current peak value n=30 rated value  • up to 690 V for current peak value n=30 rated value  • up to 690 V for current peak value n=30 rated value  • imited to 1 s switching at zero current maximum  • imited to 50 s switching at zero current maximum  • imited to 60 s switching at zero current maximum  • imited to 60 s switching at zero current maximum  • imited to 60 s switching at zero current maximum  • imited to 60 s switching at zero current maximum  • imited to 60 s switching at zero current maximum  • imited to 60 s switching at zero current maximum  • imited to 60 s switching at zero current maximum  • imited to 60 s switching at zero current maximum  • imited to 60 s switching at zero current maximum  • imited to 60 s switching at zero current maximum  • imited to 60 s switching at zero current maximum  • imited to 60 s switching at zero current maximum  • imited to 60 s switching at zero current maximum  • imited to 60 s switching at zero current maximum  • imited to 60 s switching at zero current maximum  • imited to 60 s switching at zero current maximum  • imited to 60 s switching at zero current maxim		
at AC-3e — at 230 V rated value — at 400 V rated value — at 500 V rated value — at 500 V rated value — at 690 V rated value  • at 400 V rated value • at 690 V rated value • at 690 V rated value  • at 400 V rated value  • at 690 V rated value  • at 690 V rated value  • at 690 V rated value  • up to 230 V for current peak value n=20 rated value • up to 500 V for current peak value n=20 rated value • up to 500 V for current peak value n=20 rated value • up to 500 V for current peak value n=20 rated value • up to 690 V for current peak value n=20 rated value • up to 500 V for current peak value n=30 rated value • up to 500 V for current peak value n=30 rated value • up to 500 V for current peak value n=30 rated value • up to 500 V for current peak value n=30 rated value • up to 690 V for current peak value n=30 rated value • up to 690 V for current peak value n=30 rated value • up to 690 V for current peak value n=30 rated value • up to 690 V for current peak value n=30 rated value • up to 690 V for current peak value n=30 rated value • up to 690 V for current peak value n=30 rated value • 12.3 kVA • up to 690 V for current peak value n=30 rated value • 18.6 kVA • up to 690 V for current peak value n=30 rated value • 18.6 kVA • up to 690 V for current peak value n=30 rated value • 18.6 kVA • up to 690 V for current peak value n=30 rated value • 18.6 kVA • up to 690 V for current peak value n=30 rated value • 18.6 kVA • up to 690 V for current peak value n=30 rated value • 18.6 kVA • up to 690 V for current peak value n=30 rated value • 18.6 kVA • up to 690 V for current peak value n=30 rated value • 18.6 kVA • up to 690 V for current peak value n=30 rated value • 18.6 kVA • up to 690 V for current peak value n=30 rated value • 18.6 kVA • up to 690 V for current peak value n=30 rated value • 18.6 kVA • up to 690 V for current peak value n=30 rated value • 18.6 kVA • up to 690 V for current peak value n=30 rated value • 18.6		
- at 230 V rated value - at 400 V rated value - at 690 V rated value - up to 230 V for current peak value n=20 rated value - up to 500 V for current peak value n=20 rated value - up to 500 V for current peak value n=20 rated value - up to 690 V for current peak value n=20 rated value - up to 230 V for current peak value n=30 rated value - up to 230 V for current peak value n=30 rated value - up to 500 V for current peak value n=30 rated value - up to 500 V for current peak value n=30 rated value - up to 500 V for current peak value n=30 rated value - up to 690		40 // //
- at 400 V rated value - at 500 V rated value - at 690 V rated value - at 690 V rated value - at 400 V rated value - at 690 V rated value		22 MM
- at 500 V rated value - at 690 V rated value  operating power for approx. 200000 operating cycles at AC-4  • at 400 V rated value • at 690 V rated value • up to 230 V for current peak value n=20 rated value • up to 400 V for current peak value n=20 rated value • up to 500 V for current peak value n=20 rated value • up to 690 V for current peak value n=20 rated value • up to 690 V for current peak value n=20 rated value • up to 400 V for current peak value n=20 rated value • up to 230 V for current peak value n=30 rated value • up to 400 V for current peak value n=30 rated value • up to 500 V for current peak value n=30 rated value • up to 690 V for current peak value n=30 rated value • up to 690 V for current peak value n=30 rated value • up to 690 V for current peak value n=30 rated value • up to 690 V for current peak value n=30 rated value • up to 690 V for current peak value n=30 rated value • up to 690 V for current peak value n=30 rated value • up to 690 V for current peak value n=30 rated value • up to 690 V for current peak value n=30 rated value • up to 690 V for current peak value n=30 rated value • up to 690 V for current peak value n=30 rated value • by to 690 V for current peak value n=30 rated value • by to 690 V for current peak value n=30 rated value • by to 690 V for current peak value n=30 rated value • by to 690 V for current peak value n=30 rated value • by to 690 V for current peak value n=30 rated value • by to 690 V for current peak value n=30 rated value • by to 690 V for current peak value n=30 rated value • limited to 10 s switching at zero current maximum • limited to 10 s switching at zero current maximum • limited to 30 s switching at zero current maximum • limited to 60 s switching at zero current maximum • limited to 60 s switching at zero current maximum • limited to 60 s switching at zero current maximum • limited to 60 s switching at zero current maximum • limited to 60 s switching at z		
- at 690 V rated value  operating power for approx. 200000 operating cycles at AC-4  • at 400 V rated value • at 690 V rated value • at 690 V rated value • at 690 V roccurrent peak value n=20 rated value • up to 230 V for current peak value n=20 rated value • up to 500 V for current peak value n=20 rated value • up to 690 V for current peak value n=20 rated value • up to 690 V for current peak value n=20 rated value • up to 500 V for current peak value n=30 rated value • up to 500 V for current peak value n=30 rated value • up to 230 V for current peak value n=30 rated value • up to 500 V for current peak value n=30 rated value • up to 500 V for current peak value n=30 rated value • up to 500 V for current peak value n=30 rated value • up to 690 V for current peak value n=30 rated value • up to 690 V for current peak value n=30 rated value • up to 690 V for current peak value n=30 rated value • up to 690 V for current peak value n=30 rated value • limited to 1 s switching at zero current maximum • limited to 5 s switching at zero current maximum • limited to 10 s switching at zero current maximum • limited to 10 s switching at zero current maximum • limited to 60 s switching at zero current maximum • limited to 80 s switching at zero current maximum • limited to 80 s switching at zero current maximum • limited to 60 s switching at zero current maximum • limited to 60 s switching at zero current maximum • limited to 60 s switching at zero current maximum • limited to 60 s switching at zero current maximum • limited to 60 s switching at zero current maximum • limited to 60 s switching at zero current maximum • limited to 60 s switching at zero current maximum • limited to 60 s switching at zero current maximum • limited to 60 s switching at zero current maximum • limited to 60 s switching at zero current maximum • limited to 60 s switching at zero current maximum • limited to 60 s switching at zero current maximum • limited to 60 s switching at zero current maximum • limited to 60 s switching at zero current maxi		
operating power for approx. 200000 operating cycles at AC-4  • at 400 V rated value • at 690 V rated value • up to 230 V for current peak value n=20 rated value • up to 400 V for current peak value n=20 rated value • up to 500 V for current peak value n=20 rated value • up to 690 V for current peak value n=20 rated value • up to 690 V for current peak value n=20 rated value • up to 230 V for current peak value n=20 rated value • up to 690 V for current peak value n=30 rated value • up to 230 V for current peak value n=30 rated value • up to 230 V for current peak value n=30 rated value • up to 400 V for current peak value n=30 rated value • up to 500 V for current peak value n=30 rated value • up to 500 V for current peak value n=30 rated value • up to 690 V for current peak value n=30 rated value • up to 690 V for current peak value n=30 rated value • up to 690 V for current peak value n=30 rated value • up to 690 V for current peak value n=30 rated value • limited to 1 s switching at zero current maximum • limited to 5 s switching at zero current maximum • limited to 10 s switching at zero current maximum • limited to 10 s switching at zero current maximum • limited to 60 s switching at zero current maximum • limited to 60 s switching at zero current maximum • limited to 60 s switching at zero current maximum • limited to 60 s switching at zero current maximum • limited to 60 s switching at zero current maximum • limited to 60 s switching at zero current maximum • limited to 60 s switching at zero current maximum • limited to 60 s switching at zero current maximum • limited to 60 s switching at zero current maximum • limited to 60 s switching at zero current maximum • limited to 60 s switching at zero current maximum • limited to 60 s switching at zero current maximum • limited to 60 s switching at zero current maximum • limited to 60 s switching at zero current maximum • limited to 60 s switching at zero current maximum • limited to 60 s switching at zero current maximum • limited to 60 s switching at zero c		
at 400 V rated value at 690 V rated value 21.8 kW  operating apparent power at AC-6a  up to 230 V for current peak value n=20 rated value up to 400 V for current peak value n=20 rated value up to 500 V for current peak value n=20 rated value up to 690 V for current peak value n=20 rated value operating apparent power at AC-6a up to 690 V for current peak value n=20 rated value up to 400 V for current peak value n=30 rated value up to 400 V for current peak value n=30 rated value up to 400 V for current peak value n=30 rated value up to 500 V for current peak value n=30 rated value up to 690 V for current peak value n=30 rated value up to 690 V for current peak value n=30 rated value short-time withstand current in cold operating state up to 40 °C  ilimited to 1 s switching at zero current maximum limited to 10 s switching at zero current maximum limited to 10 s switching at zero current maximum limited to 60 s switching at zero current maximum limited to 60 s switching at zero current maximum limited to 60 s switching at zero current maximum alimited to 60 s switching at zero current maximum sum to 500 V for current pack value alimited to 60 s switching at zero current maximum alimited to 60 s switching at zero current maximum alimited to 60 s switching at zero current maximum alimited to 60 s switching at zero current maximum alimited to 60 s switching at zero current maximum alimited to 60 s switching at zero current maximum alimited to 60 s switching at zero current maximum alimited to 60 s switching at zero current maximum alimited to 60 s switching at zero current maximum alimited to 60 s switching at zero current maximum alimited to 60 s switching at zero current maximum alimited to 60 s switching at zero current maximum alimited to 60 s switching at zero current maximum alimited to 60 s switching at zero current maximum alimited to 60 s switching at zero current maximum alimited to 60 s switching at zero current maximum alimited to 60 s switching at zero current maximum alimited to 60 switching at zero		45 KW
at 690 V rated value  operating apparent power at AC-6a  up to 230 V for current peak value n=20 rated value up to 400 V for current peak value n=20 rated value up to 500 V for current peak value n=20 rated value up to 690 V for current peak value n=20 rated value up to 690 V for current peak value n=20 rated value up to 400 V for current peak value n=20 rated value up to 400 V for current peak value n=30 rated value up to 500 V for current peak value n=30 rated value up to 500 V for current peak value n=30 rated value up to 500 V for current peak value n=30 rated value up to 690 V for current peak value n=30 rated value up to 690 V for current peak value n=30 rated value up to 690 V for current peak value n=30 rated value short-time withstand current in cold operating state up to 40 °C  limited to 1 s switching at zero current maximum limited to 5 s switching at zero current maximum limited to 10 s switching at zero current maximum limited to 30 s switching at zero current maximum limited to 30 s switching at zero current maximum limited to 60 s switching at zero current maximum limited to 60 s switching at zero current maximum limited to 60 s switching at zero current maximum limited to 60 s switching at zero current maximum Al (Use minimum cross-section acc. to AC-1 rated value limited to 60 s switching at zero current maximum Al (Use minimum cross-section acc. to AC-1 rated value  sta AC  5 000 1/h  operating frequency at AC-1 maximum 700 1/h		
operating apparent power at AC-6a  • up to 230 V for current peak value n=20 rated value  • up to 400 V for current peak value n=20 rated value  • up to 500 V for current peak value n=20 rated value  • up to 690 V for current peak value n=20 rated value  • up to 230 V for current peak value n=20 rated value  • up to 230 V for current peak value n=30 rated value  • up to 230 V for current peak value n=30 rated value  • up to 400 V for current peak value n=30 rated value  • up to 500 V for current peak value n=30 rated value  • up to 690 V for current peak value n=30 rated value  • up to 690 V for current peak value n=30 rated value  • up to 690 V for current peak value n=30 rated value  • up to 690 V for current peak value n=30 rated value  • up to 690 V for current in cold operating state up to  40 °C  • limited to 1 s switching at zero current maximum  • limited to 5 s switching at zero current maximum  • limited to 10 s switching at zero current maximum  • limited to 10 s switching at zero current maximum  • limited to 60 s switching at zero current maximum  • limited to 60 s switching at zero current maximum  • limited to 60 s switching at zero current maximum  • limited to 60 s switching at zero current maximum  • limited to 60 s switching at zero current maximum  • limited to 60 s switching at zero current maximum  • limited to 60 s switching at zero current maximum  • limited to 60 s switching at zero current maximum  • limited to 60 s switching at zero current maximum  • limited to 60 s switching at zero current maximum  • limited to 60 s switching at zero current maximum  • limited to 60 s switching at zero current maximum  • limited to 60 s switching at zero current maximum  • limited to 60 s switching at zero current maximum  • limited to 60 s switching at zero current maximum  • limited to 60 s switching at zero current maximum  • limited to 60 s switching at zero current maximum  • limited to 60 switching at zero current maximum  • limited to 60 switching at zero current maximum  • limited to 60 swi	• at 400 V rated value	15.8 kW
up to 230 V for current peak value n=20 rated value     up to 400 V for current peak value n=20 rated value     up to 500 V for current peak value n=20 rated value     up to 690 V for current peak value n=20 rated value     operating apparent power at AC-6a     up to 230 V for current peak value n=30 rated value     up to 400 V for current peak value n=30 rated value     up to 500 V for current peak value n=30 rated value     up to 500 V for current peak value n=30 rated value     up to 690 V for current peak value n=30 rated value     vup to 690 V for current peak value n=30 rated value     vup to 690 V for current peak value n=30 rated value     vup to 690 V for current peak value n=30 rated value     vup to 690 V for current peak value n=30 rated value     vup to 690 V for current peak value n=30 rated value     vup to 690 V for current peak value n=30 rated value     vup to 690 V for current peak value n=30 rated value     vup to 690 V for current peak value n=30 rated value     vup to 690 V for current peak value n=30 rated value     vup to 690 V for current peak value n=30 rated value     vup to 690 V for current peak value n=30 rated value     vup to 690 V for current peak value n=30 rated value     vup to 690 V for current peak value n=30 rated value     vup to 690 V for current peak value n=30 rated value     vup to 690 V for current peak value n=30 rated value     vup to 690 V for current peak value n=30 rated value     vup to 690 V for current peak value n=30 rated value     vup to 690 V for current maximum     vup to 690 V	at 690 V rated value	21.8 kW
• up to 400 V for current peak value n=20 rated value     • up to 500 V for current peak value n=20 rated value     • up to 690 V for current peak value n=20 rated value     • up to 690 V for current peak value n=20 rated value     • up to 230 V for current peak value n=30 rated value     • up to 400 V for current peak value n=30 rated value     • up to 500 V for current peak value n=30 rated value     • up to 500 V for current peak value n=30 rated value     • up to 690 V for current peak value n=30 rated value     • up to 690 V for current peak value n=30 rated value     • limited to 1 s switching at zero current maximum     • limited to 1 s switching at zero current maximum     • limited to 10 s switching at zero current maximum     • limited to 10 s switching at zero current maximum     • limited to 30 s switching at zero current maximum     • limited to 60 s switching at zero current maximum     • limit	operating apparent power at AC-6a	
<ul> <li>up to 400 V for current peak value n=20 rated value</li> <li>up to 500 V for current peak value n=20 rated value</li> <li>up to 690 V for current peak value n=20 rated value</li> <li>69.3 kVA</li> </ul> Operating apparent power at AC-6a <ul> <li>up to 230 V for current peak value n=30 rated value</li> <li>up to 400 V for current peak value n=30 rated value</li> <li>up to 500 V for current peak value n=30 rated value</li> <li>up to 690 V for current peak value n=30 rated value</li> <li>up to 690 V for current peak value n=30 rated value</li> <li>sup to 690 V for current peak value n=30 rated value</li> <li>up to 690 V for current peak value n=30 rated value</li> <li>short-time withstand current in cold operating state up to 40 °C</li> <li>ilimited to 1 s switching at zero current maximum</li> <li>ilimited to 5 s switching at zero current maximum</li> <li>ilimited to 10 s switching at zero current maximum</li> <li>ilimited to 30 s switching at zero current maximum</li> <li>ilimited to 60 s switching at zero current maximum</li> <li>ilimited to 60 s switching at zero current maximum</li> <li>ilimited to 60 s switching at zero current maximum</li> <li>ilimited to 60 s switching at zero current maximum</li> <li>ilimited to 60 s switching at zero current maximum</li> <li>ilimited to 60 s switching at zero current maximum</li> <li>ilimited to 60 s switching at zero current maximum</li> <li>ilimited to 60 s switching at zero current maximum</li> <li>ilimited to 60 s switching frequency</li> <li>at AC</li> <li>5 000 1/h</li> </ul> Operating frequency <ul> <li>at AC-1 maximum</li> </ul> 700 1/h	<ul> <li>up to 230 V for current peak value n=20 rated value</li> </ul>	27.8 kVA
• up to 500 V for current peak value n=20 rated value     • up to 690 V for current peak value n=20 rated value     • up to 690 V for current peak value n=30 rated value     • up to 230 V for current peak value n=30 rated value     • up to 500 V for current peak value n=30 rated value     • up to 500 V for current peak value n=30 rated value     • up to 690 V for current peak value n=30 rated value     • up to 690 V for current peak value n=30 rated value     • up to 690 V for current peak value n=30 rated value     • limited to 1 s switching at zero current maximum     • limited to 5 s switching at zero current maximum     • limited to 10 s switching at zero current maximum     • limited to 30 s switching at zero current maximum     • limited to 60 s switching at zero current maximum     • limited		48.4 kVA
• up to 690 V for current peak value n=20 rated value  operating apparent power at AC-6a      • up to 230 V for current peak value n=30 rated value     • up to 400 V for current peak value n=30 rated value     • up to 500 V for current peak value n=30 rated value     • up to 690 V for current peak value n=30 rated value     • up to 690 V for current peak value n=30 rated value     • up to 690 V for current peak value n=30 rated value     • limited to 1 s switching at zero current maximum     • limited to 5 s switching at zero current maximum     • limited to 10 s switching at zero current maximum     • limited to 10 s switching at zero current maximum     • limited to 30 s switching at zero current maximum     • limited to 60 s switching at zero current maximum     • limited to 60 s switching at zero current maximum     • limited to 60 s switching at zero current maximum     • limited to 60 s switching at zero current maximum     • limited to 60 s switching at zero current maximum     • limited to 60 s switching at zero current maximum     • limited to 60 s switching at zero current maximum     • limited to 60 s switching at zero current maximum     • limited to 60 s switching at zero current maximum     • limited to 60 s switching at zero current maximum     • limited to 60 s switching frequency     • at AC     • to 600 1/h	·	60.6 kVA
operating apparent power at AC-6a  • up to 230 V for current peak value n=30 rated value  • up to 400 V for current peak value n=30 rated value  • up to 500 V for current peak value n=30 rated value  • up to 690 V for current peak value n=30 rated value  • up to 690 V for current peak value n=30 rated value  55.8 kVA  short-time withstand current in cold operating state up to 40 °C  • limited to 1 s switching at zero current maximum  • limited to 5 s switching at zero current maximum  • limited to 10 s switching at zero current maximum  • limited to 30 s switching at zero current maximum  • limited to 30 s switching at zero current maximum  • limited to 60 s switching at zero current maximum  • limited to 60 s switching at zero current maximum  • limited to 60 s switching at zero current maximum  • limited to 60 s switching at zero current maximum  • limited to 60 s switching at zero current maximum  • limited to 60 s switching at zero current maximum  • limited to 60 s switching at zero current maximum  • limited to 60 s switching at zero current maximum  700 1/h	·	
up to 230 V for current peak value n=30 rated value     up to 400 V for current peak value n=30 rated value     up to 500 V for current peak value n=30 rated value     up to 690 V for current peak value n=30 rated value     up to 690 V for current peak value n=30 rated value     short-time withstand current in cold operating state up to 40 °C      elimited to 1 s switching at zero current maximum     elimited to 5 s switching at zero current maximum     elimited to 10 s switching at zero current maximum     elimited to 30 s switching at zero current maximum     elimited to 30 s switching at zero current maximum     elimited to 60 s switching at zero current maximum     elimited to 60 s switching at zero current maximum     systaminimum cross-section acc. to AC-1 rated value     elimited to 60 s switching at zero current maximum     systaminimum cross-section acc. to AC-1 rated value		
<ul> <li>up to 400 V for current peak value n=30 rated value</li> <li>up to 500 V for current peak value n=30 rated value</li> <li>up to 690 V for current peak value n=30 rated value</li> <li>short-time withstand current in cold operating state up to 40 °C</li> <li>limited to 1 s switching at zero current maximum</li> <li>limited to 5 s switching at zero current maximum</li> <li>limited to 10 s switching at zero current maximum</li> <li>limited to 30 s switching at zero current maximum</li> <li>limited to 60 s switching at zero current maximum</li> <li>limited to 60 s switching at zero current maximum</li> <li>limited to 60 s switching at zero current maximum</li> <li>limited to 60 s switching at zero current maximum</li> <li>limited to 60 s switching at zero current maximum</li> <li>limited to 60 s switching frequency</li> <li>at AC</li> <li>5 000 1/h</li> <li>operating frequency</li> <li>at AC-1 maximum</li> <li>700 1/h</li> </ul>		18.6 kVA
<ul> <li>up to 500 V for current peak value n=30 rated value</li> <li>up to 690 V for current peak value n=30 rated value</li> <li>short-time withstand current in cold operating state up to 40 °C</li> <li>limited to 1 s switching at zero current maximum</li> <li>limited to 5 s switching at zero current maximum</li> <li>limited to 10 s switching at zero current maximum</li> <li>limited to 30 s switching at zero current maximum</li> <li>limited to 30 s switching at zero current maximum</li> <li>limited to 60 s switching at zero current maximum</li> <li>limited to 60 s switching at zero current maximum</li> <li>limited to 60 s switching at zero current maximum</li> <li>limited to 60 s switching at zero current maximum</li> <li>limited to 60 s switching frequency</li> <li>at AC</li> <li>operating frequency</li> <li>at AC-1 maximum</li> <li>700 1/h</li> </ul>		
<ul> <li>up to 690 V for current peak value n=30 rated value</li> <li>short-time withstand current in cold operating state up to 40 °C         <ul> <li>limited to 1 s switching at zero current maximum</li> <li>limited to 5 s switching at zero current maximum</li> <li>limited to 10 s switching at zero current maximum</li> <li>limited to 30 s switching at zero current maximum</li> <li>limited to 30 s switching at zero current maximum</li> <li>limited to 60 s switching at zero current maximum</li> <li>limited to 60 s switching at zero current maximum</li> <li>limited to 60 s switching frequency</li> <li>at AC</li> </ul> </li> <li>operating frequency</li> <li>at AC-1 maximum</li> <li>700 1/h</li> <li>5 000 1/h</li> </ul>		
short-time withstand current in cold operating state up to 40 °C  • limited to 1 s switching at zero current maximum  • limited to 5 s switching at zero current maximum  • limited to 10 s switching at zero current maximum  • limited to 30 s switching at zero current maximum  • limited to 30 s switching at zero current maximum  • limited to 60 s switching at zero current maximum  • limited to 60 s switching at zero current maximum  • limited to 60 s switching at zero current maximum  olimited to 60 s switching frequency  • at AC  5 000 1/h   700 1/h		
<ul> <li>limited to 1 s switching at zero current maximum</li> <li>limited to 5 s switching at zero current maximum</li> <li>limited to 10 s switching at zero current maximum</li> <li>limited to 30 s switching at zero current maximum</li> <li>limited to 30 s switching at zero current maximum</li> <li>limited to 60 s switching at zero current maximum</li> <li>limited to 60 s switching at zero current maximum</li> <li>limited to 60 s switching at zero current maximum</li> <li>limited to 60 s switching frequency</li> <li>at AC</li> <li>f 000 1/h</li> <li>f 000 1/h</li> <li>f 000 1/h</li> </ul>	short-time withstand current in cold operating state up to	
<ul> <li>limited to 5 s switching at zero current maximum</li> <li>limited to 10 s switching at zero current maximum</li> <li>limited to 30 s switching at zero current maximum</li> <li>limited to 60 s switching at zero current maximum</li> <li>limited to 60 s switching at zero current maximum</li> <li>limited to 60 s switching frequency</li> <li>at AC</li> <li>operating frequency</li> <li>at AC-1 maximum</li> <li>700 1/h</li> </ul>		1 298 A: Use minimum cross-section acc. to AC-1 rated value
<ul> <li>limited to 10 s switching at zero current maximum</li> <li>limited to 30 s switching at zero current maximum</li> <li>limited to 60 s switching at zero current maximum</li> <li>limited to 60 s switching frequency</li> <li>at AC</li> <li>operating frequency</li> <li>at AC-1 maximum</li> <li>700 1/h</li> </ul>	-	
<ul> <li>limited to 30 s switching at zero current maximum</li> <li>limited to 60 s switching at zero current maximum</li> <li>no-load switching frequency</li> <li>at AC</li> <li>operating frequency</li> <li>at AC-1 maximum</li> <li>700 1/h</li> </ul>	-	
	-	
no-load switching frequency		
◆ at AC       5 000 1/h         operating frequency		555 A, 556 Hillillian Gross-Section acc. to AC-1 rated value
operating frequency  ● at AC-1 maximum 700 1/h		5 000 1/h
• at AC-1 maximum 700 1/h		3 000 1/II
		700 4/b
• at AC-z maximum 350 1/n		
1400		
• at AC-3 maximum 500 1/h		
• at AC-3e maximum 500 1/h	• at AC-3e maximum	500 1/n

• at AC-4 maximum	150 1/h
Control circuit/ Control	
type of voltage of the control supply voltage	AC
control supply voltage at AC	
at 50 Hz rated value	110 V
at 60 Hz rated value	120 V
operating range factor control supply voltage rated value of	
magnet coil at AC	
● at 50 Hz	0.8 1.1
● at 60 Hz	0.8 1.1
apparent pick-up power of magnet coil at AC	
● at 50 Hz	212 VA
• at 60 Hz	188 VA
inductive power factor with closing power of the coil	
● at 50 Hz	0.69
• at 60 Hz	0.65
apparent holding power of magnet coil at AC	
• at 50 Hz	18.5 VA
• at 60 Hz	16.5 VA
inductive power factor with the holding power of the coil	
• at 50 Hz	0.36
• at 60 Hz	0.39
closing delay	40 00
• at AC	10 80 ms
opening delay	40 40
• at AC	10 18 ms
arcing time	10 20 ms
control version of the switch operating mechanism	Standard A1 - A2
Auxiliary circuit	an the front was detechable
design of the auxiliary switch	on the front, non-detachable
number of NC contacts for auxiliary contacts instantaneous contact	
number of NO contacts for auxiliary contacts instantaneous contact	2
operational current at AC-12 maximum	10 A
operational current at AC-15	
at 230 V rated value	6 A
at 400 V rated value	3 A
at 500 V rated value	2 A
at 690 V rated value	1 A
operational current at DC-12	
at 24 V rated value	10 A
at 48 V rated value	6 A
at 60 V rated value     at 440 V rated value	6 A
at 110 V rated value     at 425 V rated value	3 A
at 125 V rated value     at 220 V rated value	2 A
at 220 V rated value     at 600 V rated value	1.4
at 600 V rated value	0.15 A
operational current at DC-13  • at 24 V rated value	6 A
at 24 V rated value     at 48 V rated value	2 A
	2 A
<ul><li>at 60 V rated value</li><li>at 110 V rated value</li></ul>	1 A
at 110 V rated value     at 125 V rated value	0.9 A
at 125 V rated value     at 220 V rated value	0.9 A 0.3 A
at 220 V rated value     at 600 V rated value	0.3 A 0.1 A
at 600 V rated value  contact reliability of auxiliary contacts	1 faulty switching per 100 million (17 V, 1 mA)
UL/CSA ratings	riadity switching per 100 million (17 V, 1 ma)
full-load current (FLA) for 3-phase AC motor  • at 480 V rated value	65 A
at 400 V rated value     at 600 V rated value	62 A
■ at 000 v rateu value	V4 A

yielded mechanical performance [hp]	
<ul> <li>for single-phase AC motor</li> </ul>	
— at 110/120 V rated value	5 hp
— at 230 V rated value	15 hp
• for 3-phase AC motor	
<ul> <li>at 200/208 V rated value</li> </ul>	20 hp
<ul> <li>at 220/230 V rated value</li> </ul>	25 hp
<ul> <li>at 460/480 V rated value</li> </ul>	50 hp
— at 575/600 V rated value	60 hp
contact rating of auxiliary contacts according to UL	A600 / Q600
Short-circuit protection	
design of the miniature circuit breaker for short-circuit protection of the auxiliary circuit up to 230 V	C characteristic: 10 A; 0.4 kA
design of the fuse link	
<ul> <li>for short-circuit protection of the main circuit</li> </ul>	
— with type of coordination 1 required	gG: 250 A (690 V, 100 kA), aM: 160 A (690 V, 100 kA), BS88: 200 A (415 V, 80 kA)
— with type of assignment 2 required	gG: 160A (690V,100kA), aM: 80A (690V,100kA), BS88: 125A (415V,80kA)
for short-circuit protection of the auxiliary switch required	gG: 10 A (500 V, 1 kA)
Installation/ mounting/ dimensions	
mounting position	+/-180° rotation possible on vertical mounting surface; can be tilted forward and backward by +/- 22.5° on vertical mounting surface
fastening method side-by-side mounting	Yes
fastening method	screw and snap-on mounting onto 35 mm DIN rail according to DIN EN 60715
height	114 mm
width	55 mm
depth	178 mm
required spacing	
<ul><li>with side-by-side mounting</li></ul>	
— forwards	10 mm
— upwards	10 mm
— downwards	10 mm
— at the side	0 mm
<ul> <li>for grounded parts</li> </ul>	
— forwards	10 mm
— upwards	10 mm
— at the side	6 mm
— downwards	10 mm
• for live parts	
— forwards	10 mm
— upwards	10 mm
— downwards	10 mm
— at the side	6 mm
Connections/ Terminals	
type of electrical connection	
for main current circuit	screw-type terminals
<ul> <li>for auxiliary and control circuit</li> </ul>	spring-loaded terminals
<ul> <li>at contactor for auxiliary contacts</li> </ul>	Spring-type terminals
of magnet coil	Spring-type terminals
type of connectable conductor cross-sections	
• for main contacts	
— solid or stranded	2x (1 35 mm²), 1x (1 50 mm²)
<ul> <li>finely stranded with core end processing</li> </ul>	2x (1 25 mm²), 1x (1 35 mm²)
for AWG cables for main contacts	2x (18 2), 1x (18 1)
connectable conductor cross-section for main contacts	
finely stranded with core end processing	1 35 mm²
connectable conductor cross-section for auxiliary contacts	
solid or stranded	0.5 2.5 mm <sup>2</sup>
<ul> <li>finely stranded with core end processing</li> </ul>	0.5 1.5 mm²
<ul> <li>finely stranded without core end processing</li> </ul>	0.5 2.5 mm²
type of connectable conductor cross-sections	

<ul> <li>for auxiliary contacts</li> </ul>	
<ul> <li>— solid or stranded</li> </ul>	2x (0.5 2.5 mm²)
<ul> <li>finely stranded with core end processing</li> </ul>	2x (0.5 1.5 mm²)
<ul> <li>finely stranded without core end processing</li> </ul>	2x (0.5 2.5 mm²)
<ul> <li>for AWG cables for auxiliary contacts</li> </ul>	2x (20 14)
AWG number as coded connectable conductor cross section	
• for main contacts	18 1
<ul> <li>for auxiliary contacts</li> </ul>	20 14
Safety related data	
product function	
<ul> <li>mirror contact according to IEC 60947-4-1</li> </ul>	Yes
<ul> <li>positively driven operation according to IEC 60947-5-1</li> </ul>	No
<ul> <li>suitable for safety function</li> </ul>	Yes
suitability for use safety-related switching OFF	Yes
service life maximum	20 a
test wear-related service life necessary	Yes
proportion of dangerous failures	
<ul> <li>with low demand rate according to SN 31920</li> </ul>	40 %
<ul> <li>with high demand rate according to SN 31920</li> </ul>	73 %
B10 value with high demand rate according to SN 31920	1 000 000
failure rate [FIT] with low demand rate according to SN 31920	100 FIT
ISO 13849	
device type according to ISO 13849-1	3
overdimensioning according to ISO 13849-2 necessary	Yes
IEC 61508	
safety device type according to IEC 61508-2	Type A
Electrical Safety	
protection class IP on the front according to IEC 60529	IP20
touch protection on the front according to IEC 60529	finger-safe, for vertical contact from the front
Approvals Certificates	
General Product Approval	

General Product Approval





Confirmation





<u>KC</u>

General Product Approval

EMV

**Test Certificates** 

Marine / Shipping





Type Test Certificates/Test Report

Special Test Certificate





Marine / Shipping











Confirmation

other

Railway Dangerous goods

Environment

Special Test Certificate

Transport Information

Environmental Confirmations

## Further information

Information on the packaging

https://support.industry.siemens.com/cs/ww/en/view/109813875

Information- and Downloadcenter (Catalogs, Brochures,...)

Industry Mall (Online ordering system)

https://mall.industry.siemens.com/mall/en/en/Catalog/product?mlfb=3RT2038-3AK64-3MA0

Cax online generator

http://support.automation.siemens.com/WW/CAXorder/default.aspx?lang=en&mlfb=3RT2038-3AK64-3MA0

Service&Support (Manuals, Certificates, Characteristics, FAQs,...)

https://support.industry.siemens.com/cs/ww/en/ps/3RT2038-3A

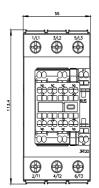
Image database (product images, 2D dimension drawings, 3D models, device circuit diagrams, EPLAN macros, ...) <a href="http://www.automation.siemens.com/bilddb/cax\_de.aspx?mlfb=3RT2038-3AK64-3MA0&lang=en">http://www.automation.siemens.com/bilddb/cax\_de.aspx?mlfb=3RT2038-3AK64-3MA0&lang=en</a>

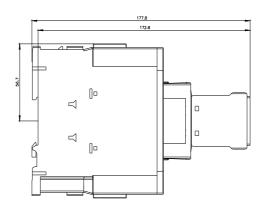
Characteristic: Tripping characteristics, I2t, Let-through current


https://support.industry.siemens.com/cs/ww/en/ps/3RT2038-3AK64-3MA0/char

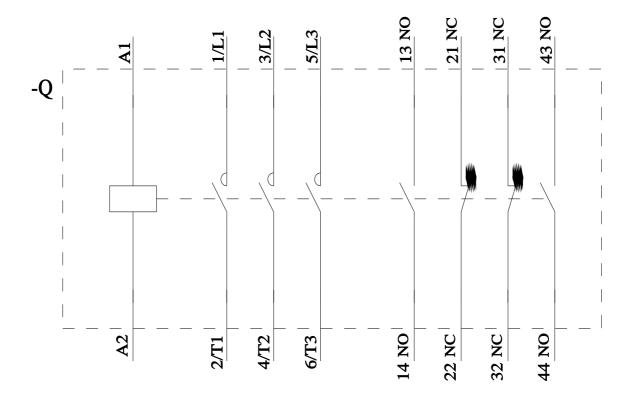
Further characteristics (e.g. electrical endurance, switching frequency)

, 3RT2038-3AK64-3MA0&objecttype=14&gridview=view1









last modified: 1/24/2025 🖸