SIEMENS

Data sheet

3VA4110-4ED34-3AA0

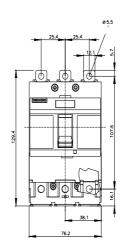


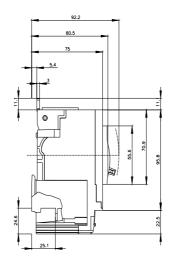
circuit breaker 3VA4 UL Frame 125 breaking capacity class S 25 kA @ 480 V 3-pole, line protection TM210, FTFM, In=100 A overload protection Ir=100 A permanently set short-circuit protection Ii=10 x In

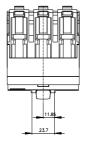
| Model | |
|---|--|
| product brand name | SENTRON |
| product designation | Molded-case circuit breaker |
| product designation / according to UL file | SEAB |
| design of the product | System protection |
| design of the load switch / according to UL 489 / Heating, Air Conditioning, and Refrigeration circuit breaker (HACR Type) | Yes |
| design of the load switch / according to UL 489 / High-Intensity- Discharge circuit breaker (HID Type) | No |
| design of the load switch / according to UL 489 / Switching Duty circuit breaker (SWD Type) | No |
| design of the overcurrent release | TM210 |
| protection function of the overcurrent release | L |
| number of poles | 3 |
| General technical data | |
| operating voltage / at AC / rated value | 690 V |
| power loss [W] / maximum | 22.8 W |
| power loss [W] / for rated value of the current / at AC / in hot operating state / per pole | 7.6 W |
| mechanical service life (operating cycles) / typical | 15 000 |
| electrical endurance (operating cycles) / at 480 V | 8 000 |
| electrical endurance (operating cycles) / at 600 V | 4 000 |
| product feature / for neutral conductors / upgradable/retrofittable / short-circuit and overload proof | No |
| ground-fault monitoring version | Without |
| product function | |
| communication function | No |
| other measurement function | No |
| Net Weight | 0.743 kg |
| Current | |
| marking / according to UL 489 / 100%-rated breaker | No |
| operational current | |
| • at 40 °C | 100 A |
| • at 45 °C | 98 A |
| • at 50 °C | 96 A |
| • at 55 °C | 93 A |
| ● at 60 °C | 91 A |
| ● at 65 °C | 89 A |
| • at 70 °C | 87 A |
| Switching capacity according to IEC 60947 | |
| switching capacity class of the circuit breaker | S |
| design of short-circuit protection | For switching power values in DC networks, see the 3VA molded case circuit |

| | breaker device manual; link to be found under Service & Support in the last chapter |
|--|--|
| Switching capacity according to UL 489 | |
| current breaking capacity | |
| • at 240 V | 65 kA |
| • at 480 Y/277 V | 25 kA |
| ● at 480 V | 25 kA |
| ● at 600 Y/347 V | 14 kA |
| Adjustable parameters | |
| adjustable response value delay time (tr) / for L-tripping / with I2t characteristic | |
| • minimum | 1 s |
| • maximum | 1s |
| product function / grounding protection | No |
| Mechanical Design | |
| product component | |
| undervoltage release | No |
| voltage trigger | No |
| trip indicator | No |
| height [in] | 5.09 in |
| height | 129.4 mm |
| width [in] | 3 in |
| type of connectable conductor cross-sections / of the round conductor terminal / stranded | 1 x (8 AWG - 3/0) |
| width | 76.2 mm |
| depth [in] | 2.96 in |
| depth | 75.1 mm |
| Connections | |
| arrangement of electrical connectors / for main current circuit | output side: circular conductor connection |
| type of electrical connection / for main current circuit | Infeed side: Low tab |
| design of the surface / of the connections / on the bottom of the switch (N, 2, 4, 6) $% \left(1, 2, 3, 4, 6 \right)$ | Tin |
| Auxiliary circuit | |
| number of CO contacts / for auxiliary contacts | 0 |
| Accessories | |
| product extension / optional / motor drive | No |
| Environmental conditions | |
| protection class IP / on the front | IP40 |
| ambient temperature | |
| during operation / minimum | -25 °C |
| during operation / maximum | 70 °C |
| during storage / minimum | -40 °C |
| during storage / maximum | 80 °C |
| Approvals / Certificates | |
| General Product Approval EMV | other |
| Miscellaneous ERIC | Confirmation Miscellaneous Miscellaneous |

| Further information | |
|---|--|
| Information on the packaging https://support.industry.siemens.com/cs/ww/en/view/109813875 | |
| Information- and Downloadcenter (Catalogs, Brochures,) http://www.siemens.com/lowvoltage/catalogs | |
| Industry Mall (Online ordering system) https://mall.industry.siemens.com/mall/en/en/Catalog/product?mlfb=3VA4110-4ED34-3AA0 | |
| Service&Support (Manuals, Certificates, Characteristics, FAQs,) https://support.industry.siemens.com/cs/ww/en/ps/3VA4110-4ED34-3AA0 | |
| Image database (product images, 2D dimension drawings, 3D models, device circuit diagrams,) http://www.automation.siemens.com/bilddb/cax_en.aspx?mlfb=3VA4110-4ED34-3AA0 | |
| CAx-Online-Generator http://www.siemens.com/cax | |







last modified:

3/11/2024 🖸