SIEMENS

Data sheet



circuit breaker 3VA4 UL Frame 125 breaking capacity class S 25 kA @ 480 V 3-pole, line protection TM210, FTFM, In=90 A overload protection Ir=90 A permanently set short-circuit protection li=10 x In

Model		
product brand name	SENTRON	
product designation	Molded-case circuit breaker	
product designation / according to UL file	SEAB	
design of the product	System protection	
design of the load switch / according to UL 489 / Heating, Air Conditioning, and Refrigeration circuit breaker (HACR Type)	Yes	
design of the load switch / according to UL 489 / High-Intensity- Discharge circuit breaker (HID Type)	No	
design of the load switch / according to UL 489 / Switching Duty circuit breaker (SWD Type)	No	
design of the overcurrent release	TM210	
protection function of the overcurrent release	Ц	
number of poles	3	
General technical data		
operating voltage / at AC / rated value	690 V	
power loss [W] / maximum	17.7 W	
power loss [W] / for rated value of the current / at AC / in hot operating state / per pole	5.9 W	
mechanical service life (operating cycles) / typical	15 000	
electrical endurance (operating cycles) / at 480 V	8 000	
electrical endurance (operating cycles) / at 600 V	4 000	
product feature / for neutral conductors / upgradable/retrofittable / short-circuit and overload proof	No	
ground-fault monitoring version	Without	
product function		
 communication function 	No	
 other measurement function 	No	
Net Weight	0.743 kg	
Current		
marking / according to UL 489 / 100%-rated breaker	No	
operational current		
● at 40 °C	90 A	
• at 45 °C	88 A	
• at 50 °C	86 A	
● at 55 °C	84 A	
● at 60 °C	81 A	
● at 65 °C	79 A	
• at 70 °C	77 A	
Switching capacity according to IEC 60947		
switching capacity class of the circuit breaker	S	
design of short-circuit protection	For switching power values in DC networks, see the 3VA molded case circuit	

		breaker device manual; link to be found under Service & Support in the last chapter
Switching capacity according to UL 489		
current breaking capacity		
● at 240 V		65 kA
● at 480 Y/277 V		25 kA
● at 480 V		25 kA
● at 600 Y/347 V		14 kA
Adjustable parameters		
adjustable response value delay time (tr) / for L-trip characteristic	pping / with I2t	
• minimum		1 s
• maximum		1s
product function / grounding protection		No
Mechanical Design		
product component		
 undervoltage release 		No
 voltage trigger 		No
trip indicator		No
height [in]		5.09 in
height		129.4 mm
width [in]		3 in
type of connectable conductor cross-sections / of to conductor terminal / stranded	he round	1 x (8 AWG - 3/0)
width		76.2 mm
depth [in]		2.96 in
depth		75.1 mm
Connections		
arrangement of electrical connectors / for main current circuit		output side: circular conductor connection
type of electrical connection / for main current circuit		Infeed side: Low tab
design of the surface / of the connections / on the bottom of the switch (N, 2, 4, 6) $$		Tin
Auxiliary circuit		
number of CO contacts / for auxiliary contacts		0
Accessories		
product extension / optional / motor drive		No
Environmental conditions		
protection class IP / on the front		IP40
ambient temperature		
 during operation / minimum 		-25 °C
 during operation / maximum 		70 °C
during storage / minimum		-40 °C
during storage / maximum		80 °C
Approvals / Certificates		
General Product Approval	EMV	other

Miscellaneous





Miscellaneous

Confirmation

Miscellaneous

Further information

Information on the packaging https://support.industry.siemens.com/cs/ww/en/view/109813875

Information- and Downloadcenter (Catalogs, Brochures,...)

http://www.siemens.com/lowvoltage/catalogs

Industry Mall (Online ordering system)

https://mall.industry.siemens.com/mall/en/en/Catalog/product?mlfb=3VA4190-4ED34-3AA0

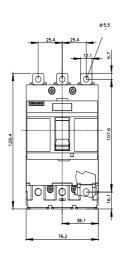
Service&Support (Manuals, Certificates, Characteristics, FAQs,...) https://support.industry.siemens.com/cs/ww/en/ps/3VA4190-4ED34-3AA0

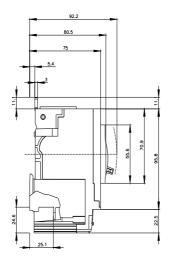
Image database (product images, 2D dimension drawings, 3D models, device circuit diagrams, ...)

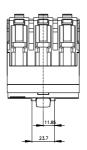
http://www.automation.siemens.com/bilddb/cax_en.aspx?mlfb=3VA4190-4ED34-3AA0

CAx-Online-Generator

http://www.siemens.com/cax







3/11/2024 last modified: