# SIEMENS

## **Product data sheet**

## 3RH2122-1BB40



CONTACTOR RELAY, 2NO+2NC, DC 24V, SIZE S00, SCREW TERMINAL

General technical data:			
product brand name		SIRIUS	
Size of the contactor		S00	
Identification number and letter for switching elements		22 E	
Product extension / auxiliary switch		Yes	
Protection class IP / on the front		IP20	
Protection against electrical shock		finger-safe	
Degree of pollution		3	
Insulation voltage / with degree of pollution 3 / rated value	V	690	
Installation altitude / at a height over sea level / maximum	m	2,000	
Ambient temperature			
during storage	°C	-55 +80	
during operating	°C	-25 +60	
Shock resistance			
• at rectangular impulse			
• at DC		10g / 5 ms, 5g / 10 ms	
• at sine pulse			
• at DC		15g / 5 ms, 8g / 10 ms	
Impulse voltage resistance / rated value	kV	6	
Mechanical operating cycles as operating time			

• of the contactor / typical	30,000,000
of the contactor with added auxiliary switch block / typical	10,000,000
<ul> <li>of the contactor with added electronics-compatible auxiliary switch block / typical</li> </ul>	10,000,000

	DC
	0.8 1.1
W	4
W	4
ms	30 100
ms	25 90
S	10 15
	Wms

Auxiliary circuit:		
Contact reliability / of the auxiliary contacts		1 faulty switching per 100 million (17 V, 1 mA)
Number of NC contacts / for auxiliary contacts / instantaneous switching	-	2
Number of NO contacts / for auxiliary contacts / instantaneous switching	-	2
[nicht versorgt: PMD_ABP551_001_000]	-	
•	А	2
• at 690 V	А	1
[nicht versorgt: PMD_ABP553_001_000]		
<ul> <li>[nicht versorgt: PMD_ABP553_001_000]</li> </ul>		
•	А	10
•	А	3
•	А	1
• with 2 current paths in series / at DC-12		
• at 24 V / rated value	А	10
• at 60 V / rated value	А	10
• at 110 V / rated value	А	4
• at 220 V / rated value	А	2
• at 440 V / rated value	А	1.3
• at 600 V / rated value	А	0.65
• with 3 current paths in series / at DC-12		
• at 24 V / rated value	А	10
• at 60 V / rated value	А	10

• at 110 V / rated value	А	40	
	~	10	
• at 220 V / rated value	А	3.6	
• at 440 V / rated value	А	2.5	
• at 600 V / rated value	А	1.8	
Operating current			
• [nicht versorgt: PMD_ABP558_001_000]			
•	А	10	
•	А	1	
•	А	0.3	
• with 2 current paths in series / at DC-13			
• at 24 V / rated value	А	10	
• at 60 V / rated value	А	3.5	
• at 110 V / rated value	А	1.3	
• at 220 V / rated value	А	0.9	
• at 440 V / rated value	А	0.2	
• at 600 V / rated value	А	0.1	
• with 3 current paths in series / at DC-13			
• at 24 V / rated value	А	10	
• at 60 V / rated value	А	4.7	
• at 110 V / rated value	А	3	
• at 220 V / rated value	А	1.2	
• at 440 V / rated value	А	0.5	
• at 600 V / rated value	А	0.26	
Off-load operating frequency			
• at AC	1/h	10,000	
• at DC	1/h	10,000	
Frequency of operation			
• at AC-12 / maximum	1/h	1,000	
• at AC-14 / maximum	1/h	1,000	
• at AC-15 / maximum	1/h	1,000	
• at DC-12 / maximum	1/h	1,000	
• at DC-13 / maximum	1/h	1,000	
Short-circuit:			

Design of the fuse link / for short-circuit protection of the auxiliary switch

required

Fuse gL/gG: 10 A, miniature circuit breaker C 6 A (short-circuit current Ik < 400 A)

## Installation/mounting/dimensions:

mounting position				can be	rotation possible on ver tilted forward and backv mounting surface	
Type of mounting				screw a mountir	and snap-on mounting o ng rail	nto 35 mm standard
Width			mm	45		
Height			mm	57.5		
Depth			mm	73		
Connections:						
Design of the electrica	al connection					
<ul> <li>for auxiliary and contract</li> </ul>	ntrol current circuit			screw-t	ype terminals	
Type of the connectat	ole conductor cross	-section	-			
<ul> <li>for auxiliary contact</li> </ul>	ts					
• solid				2x (0.5	1.5 mm²), 2x (0.75	2.5 mm²), 2x 4 mm²
<ul> <li>finely stranded</li> </ul>						
<ul> <li>with conductor</li> </ul>	or end processing			2x (0.5	1.5 mm²), 2x (0.75	2.5 mm²)
<ul> <li>for AWG conductor</li> </ul>	for AWG conductors / for auxiliary contacts			2x (20 .	16), 2x (18 14), 2x	12
Certificates/approva	als:					
General Product App	proval				Functional Safety / Safety of Machinery	Declaration of Conformity
	(SA)	GOST			Type Examination	EG-Konf.
Test Certificates						
other	Special Test Certificate	<u>Type Test</u> Certificates/Test <u>Report</u>				
Shipping Approval						
ABS	B U R E A U V E R I TA S	L A DNV DNV	GL		Lloyd's Register LRS	PRS
Shipping Approval		other				
RINA	RMRS	DE				
UL/CSA ratings:						
Contact rating design	ation / for auxiliary o	contacts / according to		A600 /	Q600	
Sicherheitsrelevant	e Kenngrößen:					

B10 value / with high demand rate		
according to SN 31920		1,000,000
• note		With 0.3 x le
T1 value / for proof test interval or service life		
according to IEC 61508	а	20
Proportion of dangerous failures		
with low demand rate / according to SN 31920	%	40
with high demand rate / according to SN 31920	%	73
Failure rate (FIT value) / with low demand rate		
according to SN 31920	FIT	100
Product function / positively driven operation to IEC 60947-5-1		Yes

## Further information:

#### Information- and Downloadcenter (Catalogs, Brochures,...) http://www.siemens.com/industrial-controls/catalogs

#### Industry Mall (Online ordering system)

http://www.siemens.com/industrial-controls/mall

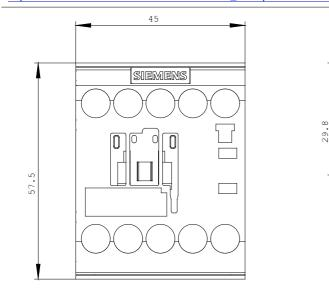
#### Cax online generator:

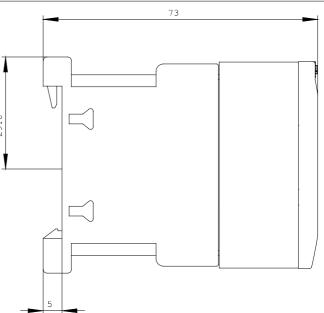
http://www.siemens.com/cax

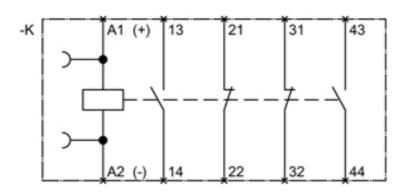
### Service&Support (Manuals, Certificates, Characteristics, FAQs,...)

http://support.automation.siemens.com/WW/view/en/3RH2122-1BB40/all

Image database (product images, 2D dimension drawings, 3D models, device circuit diagrams, ...) http://www.automation.siemens.com/bilddb/cax\_en.aspx?mlfb=3RH2122-1BB40







last change:

Feb 15, 2013